MWPS-72058

50' Pole Utility Building

CAUTION!

Additional professional services will be required to tailor this plan to your situation, including but not limited to: assurance of compliance with codes and regulations; review of specifications for materials and equipment; supervision of site selection, bid letting and construction; and provision for utilities, waste management, roads or other access. Furthermore, any deviation from the given specifications may result in structural failure, property damage, and personal injury including loss of life.

WARRANTY DISCLAIMER

This plan provides conceptual information only. Neither midwest plan service nor any of the cooperating land-grant universities, or their respective agents or employees, have made, and do not hereby make, any representation, warranty or covenant with respect to the specifications in this plan. Additional professional services will be required to tailor this plan to your situation, including but not limited to: assurance of compliance with codes and regulations; review of specifications for materials and equipment; supervision of site selection, bid letting and construction; and provision for utilities, waste management, roads or other access.

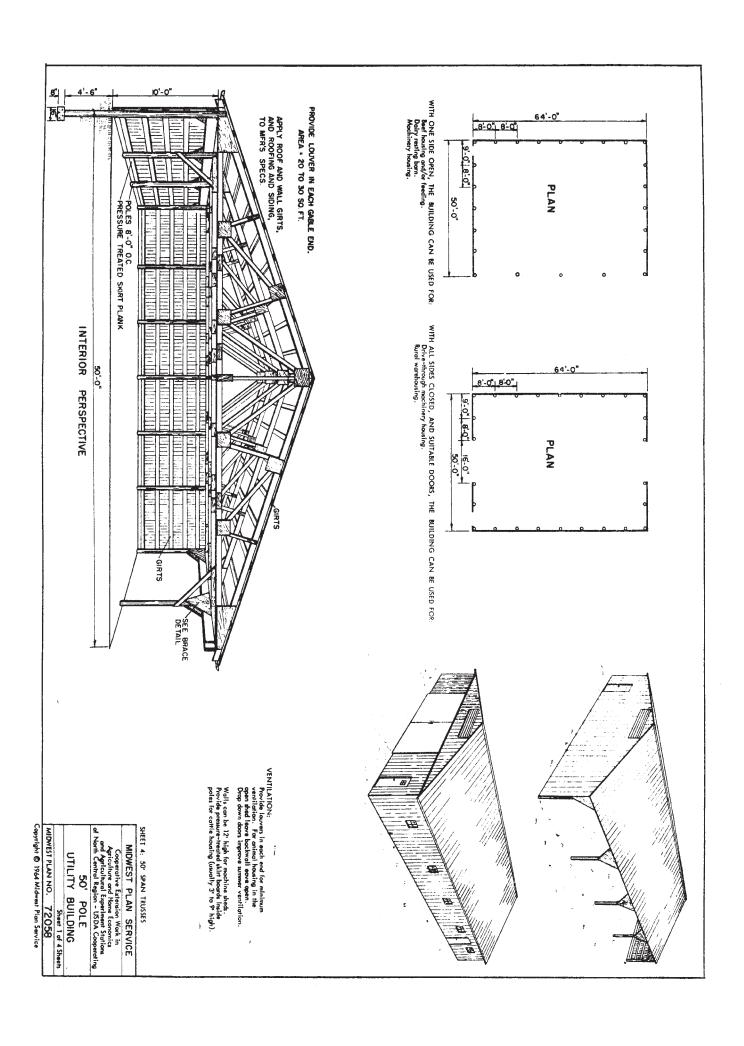
MIDWEST PLAN SERVICE

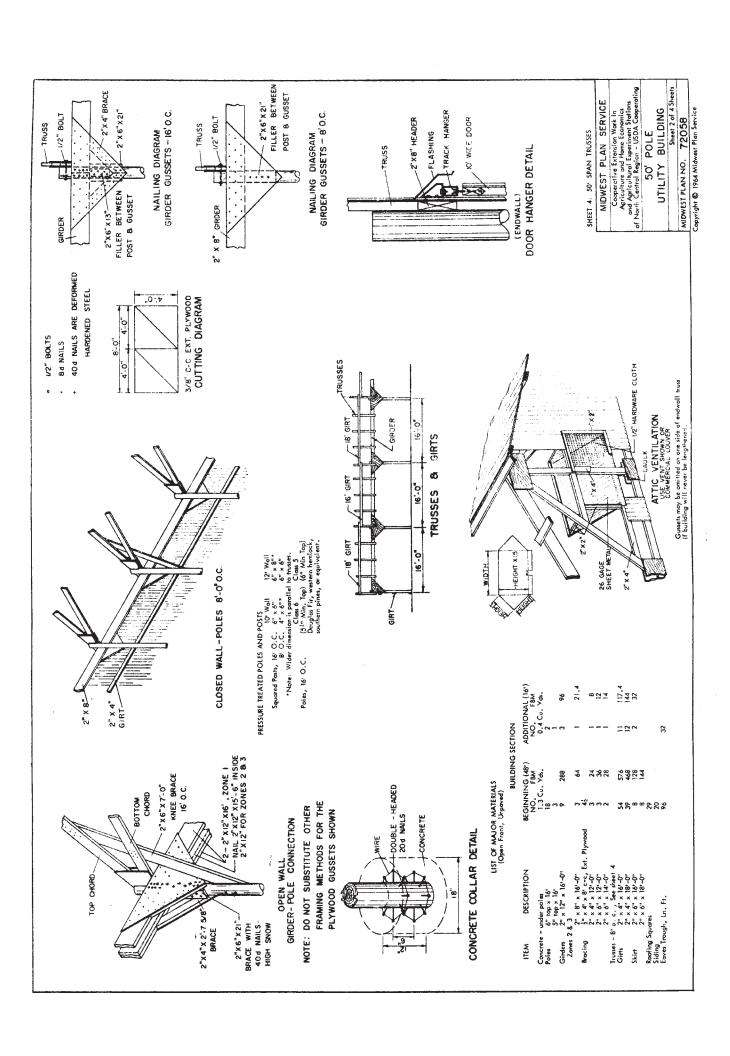
Cooperative Extension Work in Agriculture and Home Economics and Agricultural Experiment Stations of North Central Region - USDA Cooperating

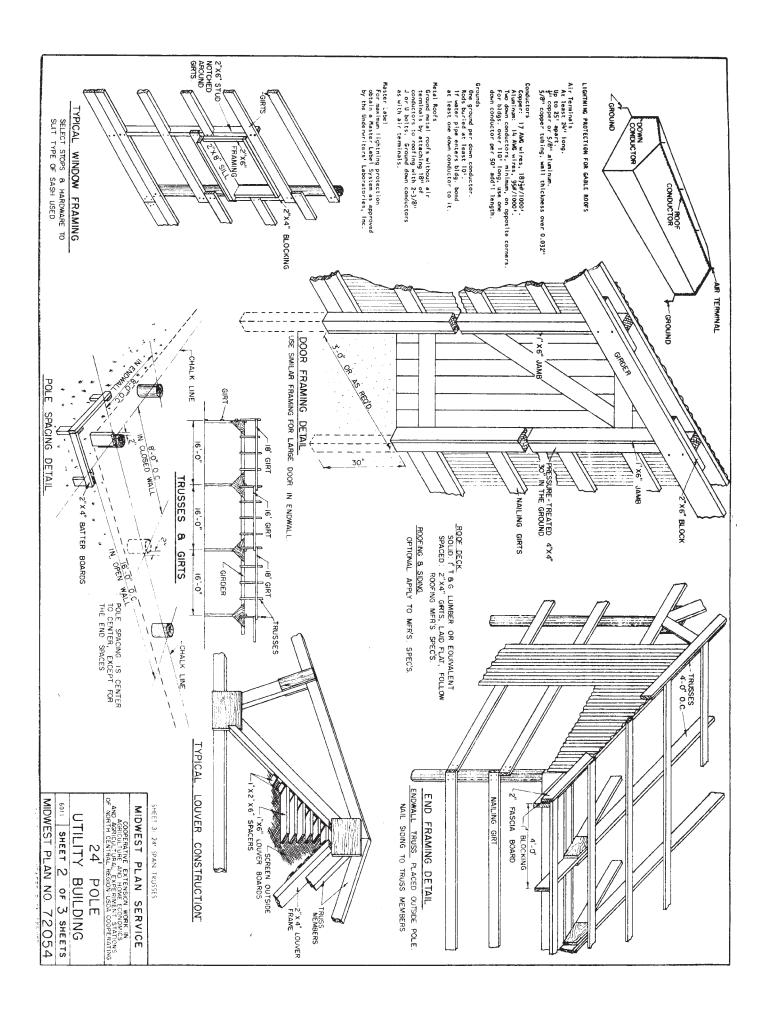
50' Pole Utility Building

Title Page

MIDWEST PLAN NO. 72058







BUILDING SECTIONS IN
BUIL OF MATERIALS
(SCHEMATIC)

CLOSING NO. FBM	01.01.00	+ 85 1/3 = 9 1/3	_	7 2 2 8
CLC		7	10 10 10 14 14 14 32	27-7
 ₹	:	85 1/3 18 2/3 6 14	74 2/3 84 48 32	
ADDITIONAL NO. FBM	¢	œ = ==	W E 22 7	
ADD I	7 7 7	7 - 7 - 7	3 160 160 448 32	
		85 1/3 28 12 14	2/3	
BEGINNING NO. FBM	ć	85 28 12 14	74 84 160 80	25 25 34 25 34 24
BEGI NO.	- A - T - T - T - T - T - T - T - T - T	0 0 0 0 0 1 t	25 10 10 10 10 10 10 10 10 10 10 10 10 10	22-52-
DESCRIPTION	6u feet 5'' Top x 16' 4'' Top x 16'	2''x8''x 6'0'' 2''x4''x 4'0'' 2''x6''x6'' 2''x6''x6'' 2''x6''x7'0''	See Page 3 2'x#'x 6'0'' 2'x4'x 8'0'' 2'x6'x;6'0'' Pressure-treated 5q. feet 5q. feet Ln. feet Eaves trough	2''x4''x6''0'' ''x6'x]0'0'' -'x2'x]2''0'' 5q. ft. screen 4''x4''x 2''6'' 2''x6''x 2''0''
I TEM	Concrete	Girders Bracin g.	Trusses Girts Skirt Siding Roofing	Louver Man door

BUILDING SECTION (16' LONG)

MW PLAN 72054 REVERSE SIDE SHEET 1